[V7] ISSUE: Failed to mkdir / Failed to list path (error when enabling replication to another AhsayCBS server)

Article ID: 5269

Reviewed: 2019-02-22

Product Version:

AhsayCBS: 7.13.0.0 to 7.x

OS: All platforms

ATTENTION 1st January, 2022: v7 officially End-of-Life [details]

Problem Description

The following error is displayed on the AhsayCBS web console when enabling replication to another AhsayCBS server:

Failed to mkdirs, path: settings, (com.ahsay.afc.cloud.d: [RpsManager.list] Failed to list path: . Reason: Precondition Failed)



Cause

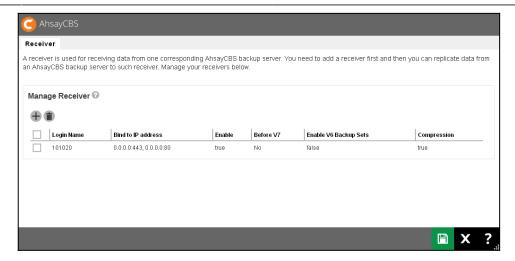
This issue can be caused by one of the following reasons:

- 1. The **Receiver** was not created on the AhsayCBS (receiver) server.
- 2. The **Receiver** on the AhsayCBS (receiver) server is not enabled.
- 3. The **Replication User** login credentials entered on the AhsayCBS (sender) server are incorrect.
- The port number for Replicate v6 backup sets to v7 server setting on the AhsayCBS (sender) server is incorrect.
- 5. The **Enable V6 Backup Sets** setting is not enabled on the AhsayCBS (receiver) server.
- 6. There is a **license** related issue the AhsayCBS (receiver) server, i.e. License 1012 error, evaluation key expired

Resolution

To resolve issue 1:

- 1. Login to the the AhsayCBS (receiver) server web console.
- 2. Under Backup / Restore, select Accepting Data > Receiver > Manage Receiver to create a receiver.



To resolve issue 2:

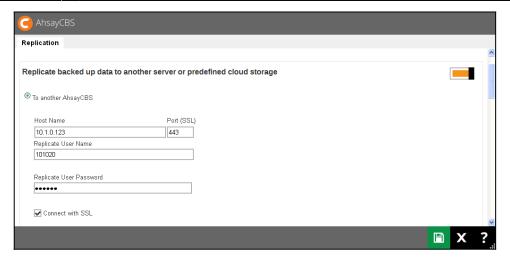
- 1. Login to the the AhsayCBS (receiver) server web console.
- 2. Under Backup / Restore, select Accepting Data > Receiver > Manage Receiver, select the corresponding receiver.
- 3. Enable the **Enable Replication** check-box then save.



To resolve issue 3:

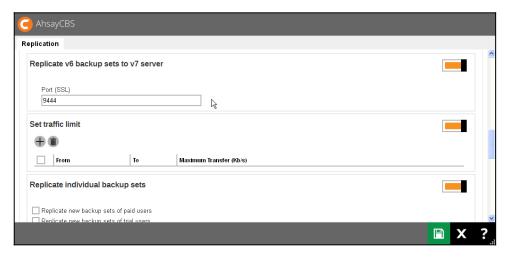
- 1. Login to the the AhsayCBS (sender) server web console.
- 2. Under Backup / Restore, select Sending Data.
- 3. Disable and then re-enable **Replication backed up data to another server or predefined cloud storage**.
- 4. Re-enter the correct login credentials under **Replicate User Name** and **Replicate User Password** then save.

https://wiki.ahsay.com/ Printed on 2024/04/24 22:41



To resolve issue 4:

- 1. Login to the the AhsayCBS (sender) server web console.
- 2. Under Backup / Restore, select Sending Data.
- 3. Disable and then re-enable Replication backed up data to another server or predefined cloud storage.
- 4. Confirm that the **Port (SSL)** setting under **Replicate v6 backup sets to v7 server** is correct, then save.



To resolve issue 5:

- 1. Login to the the AhsayCBS (receiver) server web console.
- Under Backup / Restore, select Accepting Data > Receiver > Manage Receiver, select the corresponding receiver.
- 3. Confirm that the **Bind to IP address** setting (e.g. port and IP address) under **Enable V6 Backup Sets Replication** is correct, then save.



Keywords

replication, sender, replicating, rps, receiver, login, enable receiver



https://wiki.ahsay.com/ Printed on 2024/04/24 22:41